TEGESA Published by the Metropolitan Golf Course Superintendents Association

President's Message

All Good Things Come to Pass

ave two years gone by already?
Wow, how time flies when you're having fun. It's been a pleasure to be associated with the MetGCSA for the past 16 years or so—and to have served as treasurer, vice president, and president. Serving on the board is an experience I strongly recommend to all my peers. It keeps you in touch with not only the inner workings of the association, but also the many issues and concerns of our profession and industry. And more important, it puts you in a position where you can actually make a difference.

Special Thanks

Speaking of making a difference, I would like to personally thank all of the board—and committee—members I've worked with over the years. My father once told me, "You're only as good as the people you work with." Fortunately, I've had the honor and privilege of working with a group of truly dedicated professionals. What's more, I've had the good fortune of inheriting an association that had a strong foundation built by past presidents and board members.

Three other people who have been especially helpful to me during my tenure on the board are Jan Russo (former MetGCSA (continued on page 2)

Special Feature

What a Difference Internal Drainage Makes

Stanwich Club Property Manager Scott Niven Describes the Turnaround of His Course's Poorly Drained Greens

f you're plagued by poorly drained native soil-based greens, take heart. There is an alternative to completely rebuilding your greens. Stanwich Club Property Manager Scott Niven offers insight into an option that is, in his words, "quick, affordable, and far more effective than praying for dry weather." Scott's miracle cure: installing internal drainage.

In the paragraphs that follow, Scott takes us through the high points of his work to turn wet, difficult-to-manage greens into healthier, more consistently playable putting surfaces. The outcome, according to Scott: "The drainage has resulted in one of the most dramatic course improvements I have ever witnessed."

First Attempt

At The Stanwich Club, we had two greens that had absolutely terrible drainage and a portion of nearly every other green that didn't drain well. Our first attempt at correcting the problem was to vertidrain with 3/4" tines and fill the holes completely with a high-sand topdressing. We repeated this process four separate times, using 12 trailer loads of material to fill the holes. Unfortunately, during periods of heavy rainfall, the greens still puddled and remained super saturated.

This confirmed my suspicion that, although the water could now infiltrate deep into the root zone, it still had no way to exit that critical area.

Back to the Drawing Board

This forced us to consider other options: rebuilding all the greens or installing internal drainage. We chose the less disruptive and far more affordable second option. If you have talented craftsmen on your staff, you can—as some superintendents have—handle the project in-house. I recommend letting the professionals do the job by hiring a firm like the one we used: Turf Drain, Inc. of Novi, Michigan.

Once you've (continued on page 6)

Also in This Issue

- (2) Member News
- Anglebrook Spotlighted
- Milbrook Hosts MetGCSA Annual Meeting
- 4 GCSAA News Clips

- A Long Lists of Upcoming Events: Educational and Social
- (11) Golf Results: Anglebrook's Two-Man, Better Ball & Wykagyl's Superintendent/ Green Chairman Tourney

All Good Things Come to Pass

Executive Secretary), Ineke Pierpoint (MetGCSA Executive Secretary), and Pandora Wojick (Tee to Green Managing Editor). You all know how much of an asset these people have been. Their untiring efforts and professionalism are unsurpassed. We all, as members of the MetGCSA, extend our gratitude and thanks for their hard work.

Look How We've Grown

I was told about 25 years ago, "If you want to work in an area of the country that is superior in many ways in the golf course maintenance business, come to the New York Metropolitan area." I can honestly say a truer statement was never made. Having networked with my counterparts from around the country, it's clear that this area has some of the finest golf courses-and playing conditions—in the entire world. A credit, of course, to our highly skilled and dedicated membership.

I can remember telling everyone when I was elected that we were hoping to take our positions as superintendents to the next level. Though there's still much to be done in this area, club members are slowly but surely understanding the significant

role our jobs play in the health and welfare of their facilities. And our compensation is finally beginning to reflect our contributions to our clubs' standing and prestige.

Our association has also, slowly but surely, boosted its financial standingparticularly with the bull market of the past few years. We leveraged the market's success, providing funding for scholarships and research. I feel strongly that, in the near future, the scholarship and research accounts will be self-sustaining.

Out With the Old, in With the New

I wish all of you the very best in the future-wherever or whatever the business brings you.

Thank you, again, for the pleasure of being a representative for this great association of people. I am pleased, now, to turn the association over to John Carlone, whose many years as a superintendent and MetGCSA board member will serve the association well in the coming two years. Please join me in welcoming John and wishing him every success in his new role as MetGCSA president.

EARL F. MILLETT President

Notable Notes

Members on the Move

Bob Alonzi is the new superintendent at Fenway Golf Club, Scarsdale, NY. Previous position: Superintendent, Fairview Country Club, Greenwich, CT.

Les Kennedy is the new superintendent at Blind Brook Club, Purchase, NY. Previous position: Superintendent, Country Club of Waterbury, Waterbury,

Mike Mongon is the new superintendent at Fairview Country Club, Greenwich, CT. Previous position: Superintendent, Arcola Country Club, Paramus,



Congratulations to Rockrimmon Country Club Superintendent Tony Girardi and his wife, Christine, on the birth of their son Matthew Anthony on September 29.

Birth

Board of Directors



President EARL MILLETT Ridgeway Country Club

Vice President JOHN CARLONE, CGCS The Meadow Brook Club

Secretary DAVID MAHONEY Siwanoy Country Club

Treasurer TIMOTHY MOORE Knollwood Country Club

Past President JOHN O'KEEFE, CGCS Preakness Hills Country Club

MATTHEW CEPLO, CGCS Rockland Country Club

MICHAEL COOK JR. Alpine, the Care of Trees

ANTHONY GIRARDI, CGCS Rockrimmon Country Club

> WILLIAM HEINTZ Centennial Golf Club

JONATHAN JENNINGS, CGCS The Patterson Club

STEVEN RENZETTI, CGCS Wykagyl Country Club

PATRICK SISK Country Club of Fairfield

THOMAS WATROBA Quaker Ridge Golf Club

Executive Secretary INEKE PIERPOINT

Tee to Green Staff

Editors

JON JENNINGS 203-259-7390

STEVE RENZETTI 914-636-8700 ext 212

Managing Editor PANDORA C. WOJICK

Editorial Committee

BOB ALONZI MIKE COOK TONY GIRARDI **BLAKE HALDERMAN** PAT LUCAS

SCOTT NIVEN TIM O'NEILL BILL PERLEE HERB WATEROUS JEFF WENTWORTH

Photographer BILL PERLEE

Advertising Manager STEVE RENZETTI, 914-636-8700 ext 212

TEE TO GREEN is published bimonthly by the Metropolitan Golf Course Superintendents Association 49 Knollwood Road, Elmsford, NY 10523-2819 914-347-4653, FAX: 914-347-3437 Copyright @ 1999

NOT ALL BENTGRA SOD IS THE SAME.

DO NOT CIRCULATE



RICHIE VALENTINE

- Superintendent, Merion Golf Club, Retired
- U.S. Open, 1950, 1971, and 1981
- · U.S Amateur, 1966, and 1989
- World Cup Team Championship, 1960

"Stormy Acres Inc. indulges only in tournament quality Bentgrass sod. All of their bentgrasses are grown on high sand based soil"

Richie Valentine

Stormy Acres provides the highest quality Bentgrass sod in the golf industry. Although specializing in putting greens, we have superior tee & fairway material as well. Sod is available washed or with soil. We offer 1/8" - 5/32" cut for greens and 1/4" cut for tee and fairway sod.

Contract growing and installation are available.

Varieties Available:

- Crenshaw
- Pennlinks
- Penncross
- Southshore
- G-2
- G-6

- Blend (L-93, Southshore, Crenshaw)
- L-93
- Providence
- A-1
- A-4
- Dominant



37 FORREST LANE • CARNEYS POINT, NJ 08069 609 299 5109 • Fax: 609 299 7146

MetGCSA Members Meet—and Golf—on **New Turf**

eptember 14, MetGCSA members were treated to a course that Golf Digest ranked #16 in all of New York State: Anglebrook Golf Club in Lincolndale, NY. Host Superintendent Lou Quick and his staff-assistants Seth Greenwood and Jason Gordondid a fantastic job setting up the Par 72, 6947-yard layout for the day.

Designed by Roger Rulewich, then of the Robert Trent Jones Sr. Group, the course opened its doors in June 1997the first shovel hitting the ground in May of '95, explains Lou, who was brought on board in time to help manage the mammoth construction project.

The Circuitous Route

Lou took the long road to a career in golf course management. He started his schooling at Texas A & M with a major in Marine Biology. Realizing that without a doctorate, he'd be "destined to become a lab rat," Lou switched his major, completing a B.S. in horticulture in 1985.

"After graduating," says Lou, "I went to work with a few indoor and outdoor landscape design firms in and around Dallas. I learned a lot-everything from tending to indoor plantscapes to running large equipment on some of the more sizable outdoor jobs." Lou adds: "This is where I picked up the organizational skills that help me on the golf course today."

Lou's good fortune in the landscape industry came to a near-screeching halt when the Texas housing market took a dive in the '80s and services like landscaping became an unaffordable luxury. "The friends I was working for eventually couldn't afford me," laments Lou.

At that point, Lou turned to Dr. Milt Engleke of The Texas Extension Center in Dallas. "I had kept in touch with him over the years," says Lou, "and he fortunately pointed me toward Stonebridge Country Club, a Pete Dye new-construction course north of Dallas."

Love at First Sight

For Lou, it was love at first sight: "I fell in love with the golf course business," he remembers, "on a tractor, seven days a week enjoying life; the greatest thing!"

When the construction was complete, Lou decided to learn the ropes of golf course management. He accepted an assistant's position at the 27-hole, daily fee course, Chase Oaks Golf Club, where he stayed for three years.

Looking for a superintendent's position, Lou again called Dr. Engleke, who this time directed him toward Bentwater Country Club in Houston. "They were looking for an assistantand help in building their final nine holes," says Lou.

> In 1994, Lou's substantial construction

GCSAA News Clips

GCSAA membership has climbed past the 20,000 mark, nearly doubling in size since 1994. A staff of 115 serves this diverse group of professionals from GCSAA headquarters in Lawrence, KS.

The 2000 Old Tom Morris Award is going to Nancy Lopez, a 48-time winner on the LPGA Tour, at the February 18 Golf General Session during the 71st International Golf Course Conference and Show.

Watch for GCSAA NewsWeekly a brand-new electronic publication designed to fill you in on what's happening in the turfgrass management industry. Highlights will be e-mailed every Thursday, with links provided to the full articles. Contact Ken Moum, GCSAA online editor for further information at mailto:kmoum@gcsaa.org or 800-472-7878, ext. 428.



Anglebrook GC Superintendent Lou Quick

experience paid off. The current general manager of Anglebrook, Shigenhito Suzuki, who Lou had met during his tenure at Chase Oaks Golf Club, called and asked him if he'd be interested in a new course being built in Westchester County in New York.

The rest is history, including the many challenges of building a new courseparticularly within New York City watershed boundaries and among ancient Indian camping/hunting grounds, which they unearthed on the property.

"Anglebrook is like Fantasy Island," says Lou. "We have all the resources, a great maintenance facility, and an ownership dedicated to the golf course." Their biggest goal on this brand-new course: "To keep it as Poa-free as possible," says Lou.

"I'm a big believer in our association," notes Lou, who says he especially appreciates the Met's-as well as GCSAA'sprofessional and proactive approach to promoting the superintendent and turfgrass management industry. Also a believer in continual self-development, Lou says, "I enroll in a full slate of courses each year-to keep from stagnating."

At Home on the Course

Lou now lives on golf course grounds with his wife, Valerie, and children Kelly, 13; Jeremy, 10; and Ian, 7. His spare time revolves largely around his family and their many extracurricular activities. "We are always going somewhere, like 4H, soccer, or something else," says this Fantasy Island super.

Anglebrook was certainly worth the trip, and we look forward to visiting again—perhaps for a future Team Championship? How 'bout it, Lou?

MIKE COOK Alpine, the Care of Trees

Milbrook Club Hosts Annual Meeting

his year's Annual Meeting on November 4 took MetGCSA members to a nine-hole course that has undergone more capital improvements than many 18-hole clubs see in a lifetime: the Milbrook Club in Greenwich, CT. Over the past four years, the club has constructed a new clubhouse, pool house, and paddle tennis complex. On the golf course, host Superintendent Jim Calladio has completed three greensite complexes and plans to complete the remaining holes this winter. "We've also rebuilt about half of the tee boxes. We'll finish up the rest in 2000," says Jim.

Home Turf

Jim grew up in Norwalk, CT-just a half-mile from Oak Hill Golf Course, where he got his feet wet in the turfgrass industry. "After working at the course summers during high school and full-time for a year after graduating, I decided to pursue a career in turfgrass management," says Jim.

He completed an A.S. in Ornamental Horticulture at SUNY Farmingdale, which Jim explains included coursework and training in turfgrass management.

While a student, he worked at The Stanwich Club in Greenwich, and at the urging of Scott Niven and then assistant John Carlone, he went on to complete a B.S. in Turf Management at the University of Rhode Island.

With a bachelor's in hand, Jim's next move was to Country Club of Darien, where he worked as Superintendent Tim O'Neill's assistant for three years. "Tim does a great job preparing assistants to become superintendents," says Jim. "It was tremendous learning experience for me."

From Darien, Jim accepted his current position at Milbrook, where he's remained since 1991.

Tee & Green



Milbrook Club Superintendent Tim Calladio

In Praise of Nine Holes

"The nine-hole experience has been nice," explains Jim. "It's allowed me to take a more hands-on approach to the job. I do all the spraying, for instance." But then, with a crew of five, Jim probably couldn't have it any other way. "Everybody here wears a lot of different hats," says Jim, who's quick to praise his hard-working staff. "When our mechanic isn't busy in the shop, he jumps on a rough mower and helps out."

Jim, who's been a MetGCSA member for 15 years and a GCSAA member for 13, is closing in on his GCSAA certification. "I'm close to meeting just about every one of the requirements," he says, as he awaits a course evaluation from fellow superin-

But right now he's got his sights set on his annual golf trip with a few buddies to the Carolinas. "We golf, golf, golf. I play enough golf on this trip to hold me through the winter. Then I'm ready to go again by spring."


Another of Jim's favorite pastimes is trout fishing in the streams of Connecticut, surrounded by water-and stream banks that are never manicured.

BILL PERLEE The Apawamis Club

Quotable Quote

"I always turn to the sports pages first, which record people's accomplishments. The front page has nothing but man's failures."

> Chief Justice Earl Warren (1891-1974)



Tel 914.576.7693 Fax 914.241.6986

And In Between Whether your challenge is a deadline, a tee, a green, a fairway, a rough, or a bunker surround, we have a blend that fits your needs. Give us a call for information about our selection of products, and our unique harvesting and washing techniques. * Bluegrass-Fine Fescue Bentgrass Bluegrass Washed sod · Bluegrass-Ryegrass Installation

401/789-8177 • 401/789-3895 (fax) PO Box 418, Exeter, RI 02822

What a Difference Internal Drainage Makes

settled on how you'll get the job done, my next recommendation would be to drain one of your worst greens first. This is not only a great test for the procedure, but also an ideal way to prove to your club that the method you've chosen for draining your greens will actually solve your problem.

We ran our test in April 1997 on a chipping green that, needless to say, soon became the best-drained green on the course. A common remark from superintendents who have done just one green is, "Our wettest green be came the driest one."

I had a great opportunity to observe the results of our new drainage: Two days after our chipping hole was complete, we got a storm with two inches of rain. I quickly went to the chipping hole to see how it fared, and almost like magic, within minutes of the rain stopping, the green was firm and puddle free. There wasn't even any water in the cup!

Shortly after that day, we decided to drain our four worst greens. We completed that project during the fall of '97. During the fall of '98, we drained all the remaining greens.



Trencher making 3" x 15" excavation from plywood

The Process and Price of Well-Drained Greens

Basically, the process involved manually removing a 7-inch strip of sod with a Miltona sod cutter and then excavating a trench 3" wide x 15" deep with a walk-behind trenching machine.

We placed a 2-inch, thin-slit perforated polyethylene tubing in the

bottom of the drain line, which was then backfilled with a well-drained root zone mix that has an infiltration rate of roughly 2 inches per hour. Dr. Norm Hummel helped us identify an acceptable material.



Four-wheeled carts remove excavated material.

All the work was done on 4' x 8' sheets of plywood to protect the surface of the green. The trenches were installed on 6-foot centers across each green in a pattern perpendicular to the flow of water.

A laser level was used to guarantee proper layout of the trench lines and to ensure a minimum slope of 1 percent, which gives a fairly rapid water velocity of 1.5 feet per second.

Depending on the shape of the contours, some greens had only one set of parallel trenches, while others were laid out in a herringbone pattern to properly intercept the flow of water. All the lateral trenches were connected to a main line, which leads to an outlet at a pond, brook, existing drain line, or its own sump.

A clean-out port was included at the high point of each green for flushing the system, while an observation port was installed at a low point off the green to allow us to confirm that the drain is working properly. It's actually very satisfying to look in the observation ports after a heavy rainfall and see the tremendous gush of water leaving each green.

The final step was to replace every piece of sod exactly where it came from. For a couple of weeks after the procedure, we needed to tamp some spots and topdress others until the sod lines were perfectly level. It's also important to aerify annually to keep the water infiltrating into the trenches.

The process was fairly painless for the Stanwich membership because it took place in the late fall, and each green was taken out of play for only the time it took to install the drains, which varied from one-and-a-half to three days, depending on the size of the green.

Immediately after a green was completed, we would roll it with our speed roller and then replace the pin. The putting was pretty good, even at that point. In fact, the finished product was so clean and smooth that I now refer to the Turf Drain staff as "the plastic surgeons of putting green turf."

When all was said and done, we figured that it cost us an average of about \$4,500 to drain each one of our greens. Compare that with the \$30,000-dollar figure for completely rebuilding a green, and you've got yourself one heck of a deal.



Laser level confirms trench grade; sod tamping begins.

Lessons Learned

After completing our first four greens, we discovered that we could forego the drainage on raised knolls, which are never overly saturated. This saved both time and money, since we were able to reduce the total area to be drained by roughly 25 percent.

Another important lesson I learned

was that the composition of the root zone mix must be designed to hold enough nutrients and water to avoid having the trenches wilt during dry weather or appear chlorotic from nutrient deficiency.

The Turf Drain company generally recommends a 60:20:20 mix (sandloam-peat) for a backfill material, but experience has shown that a root zone mix of these proportions can be a little too droughty. We tried adding 10 percent Axis to the 60:20:20 material, but, unfortunately, we didn't see any measurable benefits from that extra amendment.

What seemed to work best was the mix we used on our test green, which was closer to a 50:50 ratio of sand to peat humus. This type of backfill material drains adequately vet doesn't dry out during hot, dry weather or turn yellow from lack of fertility.

We also found it helpful to avoid



Trench line ready for sod. A trench compaction compensator tool leaves high spot along trench to allow for slight settling.

using a sterile medium by adding fertilizer amendments to the root zone mix, such as Milorganite at 2 lbs. nitrogen/1,000 or a complete analysis fertilizer similar to those used when establishing a new green.

Two Years Later

After observing the drainage at work on our course for the past two years, I'm convinced that-except for completely rebuilding a poorly drained green—this is the best option for resolving drainage issues with an existing green.

It's remarkable how different the greens behave with internal drainage. Besides being healthier and easier to manage, they are generally drier all winter and firm up more quickly in the spring. Within minutes after a heavy downpour, the greens are puddle-free and sufficiently firm for mowing or

If you are considering this procedure for your course, don't hesitate to give me a call. I have a detailed printed copy of the entire process-complete with a list of caveats-that I would be happy to fax or send to you.

SCOTT NIVEN, CGCS The Stanwich Club



PROVIDING QUALITY TURF CARE EQUIPMENT

Howard Price has a full line of mowers ranging from their commercial walk behinds to their largest model 108 with a mowing width of 16 1/2 feet.




1280 with 10 1/2ft Deck



727 with 91in. Deck

Westchester Ford Tractor, Inc.

Meadow Street, Golden's Bridge New York 10526 914-232-7746



PROFESSIONAL. EXPERIENCED. ATTENTIVE.

- Green & Tee Construction
- Bunker Construction & Renovation
- Asphalt Paving: Cart Paths, Service Roads, Parking Lots
- Earth Moving & Rock Excavation
- Pond/Lake Excavation
- Drainage
- Underground Utilities
- Bridge Construction


We leave nothing behind but green.

WHITE CONTRACTORS

203-869-8808 • 914-234-0092

THOMAS A. WHITE . JAMES E. MORRIS, JR. P.O. Box 484 • Old Greenwich, CT 06870-0484

> Members: GCSAA, METGCSA, CGCSA Fully insured



Every course presents unique water management challenges for the superintendent. A Legacy by Hunter system can lighten your workload while improving playability from tee to green. Hunter is the world leader in gear-drive technology, and our sophisticated Genesis control systems make it easy to monitor irrigation coverage and costs. Your local distributor can show you the Legacy advantages, while offering technical assistance and after-sale support.

AUTHORIZED HUNTER DISTRIBUTOR



Milford, 243 Woodmont Rd, 203-878-0658

Use White.

Social Event

MetGCSA Christmas Party

Sunday, December 19

Ridgeway Country Club, White Plains, NY

Host: Earl Millett

Save the date! Join fellow association members in ringing in the holidays.



NYSTA Turf and Grounds Exposition

Tuesday - Thursday, November 9 - 11

OnCenter, Syracuse, NY

NYSTA, in cooperation with Cornell University, will celebrate its 50th year at the annual Turf and Grounds Expo. Its golden anniversary theme is "Committed to Excellence: Plants, People, the Environment, and You." This year's conference will feature more than 60 business and technical sessions addressing all aspects of the green industry.

Well-known and respected speakers from across the country will present conference attendees with a wealth of information. This year's keynote speaker will be Brian Holloway, four-time All-Pro and holder of the NFL record for most consecutive plays from the

line of scrimmage.

An expansive trade show with 350 exhibitor booths will bring new technology and innovative ideas to all who attend.

For further information, contact NYSTA at 800-8730-8873 or 518-783-1229.



GCSAA Education Seminars

Maximizing Job Satisfaction

Wednesday, November 17 The Winchester Marriott

Tarrytown, NY

Cosponsored by the MetGCSA and GCSA, this seminar is designed to help you evaluate and work through the gaps in your level of job satisfaction. You'll learn to work systematically to be content and productive and identify job traits that provide you with the greatest-and least-amount of satisfaction.

This seminar is also offered on Monday, December 6 in Atlantic City, NJ.

Bentgrass Summer Stress Management for Cool/Humid Regions

Wednesday, December 1

Berlin, CT

Problems and Solutions: Using Annuals and Perennials in the Golfscape

Thursday, December 2

Berlin, CT

Contact the GCSAA Education Department at 800-472-7878, ext. 650 to register or for further details on seminar locations and times.

Recertification Seminars

Using Pesticides Legally & Safely

Run by Pesticide Training & Consulting company, this recertification program is designed for commercial and private pesticide applicators. Among the topics covered: Record-keeping and annual reports for certified applicators and registered businesses; preventing environmental damage; rules and regulations, including new certification requirements; handling pesticides safely; the why and how of IPM.

You'll find this seminar at the following nearby locations:

Holiday Inn, Rockville Centre, NY 516-678-1300 Thursday, December 16

Brooklyn Botanical Garden, Brooklyn, NY 718-623-7200, ext. 7227 Friday, December 17

Holiday Inn, Kingston, NY 914-338-0400 Tuesday, January 18, 2000

Holiday Inn, Newburgh, NY

914-564-9020 Wednesday, January 19, 2000

Ramada, Elmsford, NY 914-592-3300 Thursday, January 20, 2000

Integrated Pest Management

Run by Pesticide Training & Consulting company, this recertification program will cover such topics as why and how to set up an IPM plan; alternative pest controls; identifying a variety of pest and plant problems; protecting water quality; landscaping to minimize pest problems.

You'll find this seminar at the following nearby locations:

Douglaston Manor, Douglaston, NY 718-224-8787

Tuesday, December 14

Holiday Inn, Plainview, NY 516-349-1240 Wednesday, December 15

Best Western, Poughkeepsie, NY 914-462-4600 Tuesday, January 25, 2000

For further information or to register, contact Pesticide Training and Consulting at 607-749-5318.

SAVA TEE

Our trained crews are careful on a golf course. We treat trees like greens and greens like gold. That is one reason five of the area's most prestigious clubs are already our clients.

The other reasons? We prune judiciously using state-of-the-art techniques. We deep-root feed with our own custom blend We cable and brace with future growth in mind. And, we will work with your crews to be most cost effective.

If you want a tree company that consistently beats par, call us.



Bedford Hills Larchmont

(914) 244-1700 (914) 834-1494

620 COMMERCE STREET THORNWOOD, NY 10594 (914) 769-8100

870 LONG ISLAND VENUE DEER ARK, NY 1729 (516) 667-7801

4230C RIDGELEA ROAD AMHERST NY 14226

70 RESEARCH DRIVE AMFORD, CT 06906 (203) 348-4884

2615 SECOND VENUE WATERVLIET NY12189 (518) 273-5810

5010 INDUSTRIAL ROAD ARMINGDALE, NJ 07727 (732) 282-1395



IRRIGATION SPECIALTIES, INC

"SERVING ALL YOUR IRRIGATION & LIGHTING NEEDS FOR OVER 20 YEARS"



RAIN BIRD GOLF

RAIN BIRD GOLF COURSE IRRIGATION Westchester - Putnam - N.Y.C. - Long Island

◆◆ Commercial ◆◆◆ Residential ◆◆◆ Sports Field

Sales & Design Golf Course Maintenance Equipment National Mowers ♦ Top Dresser ♦ Aerators

Edgers

Soil Processors NightScaping ◆◆ Wire ◆◆ Repair Fittings
Kichler ◆◆ Irritrol ◆◆ Pipe & Pipe Fittings

Plus Many Other Specialty Items Drainage Needs

Tim Marcoux - Sales-Tech Rep. (914) 769-8100 Beeper (914) 379-1989

Bob DiPalma - Sales Rep (914) 769-8100 Beeper (914) 547-0924

EARTH WORKS, INC.

THE SOIL RESTORATION SPECIALISTS

A DIVISION OF R.F. MORSE & SON, INC.

Earth Works is the most comprehensive service company in the Northeast. Earth Works can provide you with all the specialized services required to achieve the level of perfection demanded in today's golf industry.

NEW FOR '99!!!!!

CONVENTIONAL GREENS & FAIRWAY AERIFICATION WE NOW OFFER CLEANUP & TOPDRESSING UTILIZING: JOHN DEERE 800 GREENS AERATORS JOHN DEERE 1500 FAIRWAY AERATORS CUSHMAN CORE HARVESTOR TERRA TOPPER TOPPRESSER

- VERTIDRAINTM DEEP TINE **GREENS & FAIRWAY**
- ♦ FLOYD McKAY DRILL
- ♦ FLOYD McKAY DRILL & FILL
- ♦ HYDROJETTM AERATION
- WATERWICK DRAINAGE
- **♦ VERTISEEDING OF GREENS**

- ♦ CONVENTIONAL **FAIRWAY AERATION**
- **♦** CONVENTIONAL **GREENS AERATION**
- DOL OVERSEEDING
- ♦ FAIRWAY DETHATCHING AND CLEANUP
- **♦** BLEC RENOVATION

For more information on any of Earth Works specialized services:

800-815-1113

CRANBERRY HIGHWAY, W. WAREHAM, MA 02576

Scorecard

Winning Results in Anglebrook's Two-Man, Better Ball

full field of participants enjoyed playing Anglebrook September 14, one of the newest courses in the Met area. Special thanks to Lou Quick and the hard-working staff at Anglebrook Golf Club for making our September meeting such a great success. Here's the outcome of our Two-Man, Better Ball:

Gross Winners

- 72 Earl Millett, Ridgeway CC Scott Schukraft, Huntsville GC
- 74 Scott Niven, The Stanwich Club Larry Pakkala, Woodway CC

Net Winners

- Matt Heideman, Lakeover Nat'l Wess Perrine, Schofield Industries (won in match of cards)
- 64 Greg Moran, Lesco, Inc. John Rizza, Turf Partners, Inc. (won in match of cards)

Longest Drive

Ernie Steinhoffer, Lesco, Inc.

PAT SISK

Country Club of Fairfield

Nearest to the Pin

Matt Severino, Scarsdale GC

4'1"

Sunningdale Takes Super/Green Chairman Tourney

t was a treat to return, September 28, to Wykagyl and see how the golf course has evolved over the past 10 years. Special thanks to Host Superintendent Steve Renzetti, PGA Pro Mark Wanser, and Food and Beverage Director Brett Morris for making the Superintendent/Green Chairman Tourney

Congratulations to the Sunningdale team, who earned low gross with a 76. Here are the other big wins of the day:

Gross Winners

- 76 Sean Cain/B. Kenny Sunningdale CC
- 78 Pat Sisk/N. Foote CC of Fairfield

Net Winners

- 67 Bill Perlee/S. Delaney The Apawamis Club
- 68 Dave Mahoney/T. Pizzo Siwanoy CC

70 Steve Sweet/B. Goldstein Mill River Club

Longest Drive

Superintendent: Bert Dickinson,

Willow Ridge CC

Green Chairman: George Dalzell,

Minisceongo GC

PAT SISK Country Club of Fairfield

Nearest to the Pin

Asst. Superintendent: Grover Alexander, Wykagyl CC

Green Chairman: Steve Delaney,

The Apawamis Club

17'

THE "NEW" **JACOBSEN LF 3400/3800** FAIRWAY MOWER!



★ 34 OR 38 HP KUBOTA ★ 7 OR 11- BLADED REELS * FLASH ATTACH SYSTEM

* JOY STICK LIFT/LOWER * 2 OR 4 WHEEL DRIVE * NEW DESIGN

WILFRED MACDONALD INC. 2 TERMINAL ROAD LYNDHURST, NJ 07071 (201) 804-1000

> JACOBSEN TEXTRON

Jasmin Tree Service

Specializing in Tree Transplanting

Call us for:

- · On site tree relocation
 - · Transplanting and tree transporting
 - Purchasing trees
- · Providing bids on large projects and cost for large trees
 - 10 years experience
 - ◊ Fully Insured
 - **◊** Free Estimates

"Instant Shade - Instant Blind Instant Tree Transplanting Service"



Servicing NY and CT areas

Located in Amenia, NY Call us at

(914) 373-8077

PATRON DIRECTORY

Patrons listed on this page are supporting our association. You are encouraged to support them.

AgrEvo U.S.A. Company

David J. Sylvester 311 Carriage Dr., Kensington, CT 06037 860-828-8905

ALPINE, the CARE of TREES

Mike Cook, NY: 914-948-0101 Ken Clear, CT: 203-847-1855 Peter McFarland, NJ: 201-445-4949

Al Preston's Garage

Gary Shashinka Massey Ferguson Tractors 203-924-1747

Aqua Turf ~ Golf Course Irrigation

Gordon Holmes/Dave Arel 5 No. Payne St., Elmsford, NY 10523 914-347-5151, FAX 914-347-6323

Argento & Sons, Inc.

Turf Equipment: Parts and Service Louis Argento: 914-949-1152 1 Prospect Ave., White Plains, NY 10607

Atlantic Irrigation Specialists Inc.

Rain Bird Golf Thornwood, NY 10594 Tim Marcoux/Ed Santalone: 800-878-8873

A Bayer Corporation

Jeff Weld 91 Schofield Rd., West Milford, NJ 07480 973-208-2418

A Blue Ridge Peat Farms Inc.

White Haven, PA 18661 Gene Evans 717-443-9596

A Bruedan Corp.

Mike Gesmundo Greycourt Ave., Chester, NY 800-535-1500

Central Irrigation and Supply

George Gorton 8 Westchester Plaza, Elmsford, NY 10523 914-347-5656, PAGER 914-537-8310

☆ C.N.V. Corporation

Frank Amodio 229 Smithridge Rd., So. Salem, NY 10590 914-533-2526, FAX 914-533-2050

DAF Services Inc.

David A. Frechette/Bob Houle Flowtronics PSI Sales & Service Center 860-528-7362

Tr Dar Par Sales

John Richichi "Your One-Stop Shop" 914-946-1743, FAX 914-946-0796

AD&S

Floratine Products, Flymo, Douglas Rollers, Trion Lifts Dave Basconi: 203-250-TURF

DeBuck's Sod Farm

Premium Quality Kentucky Bluegrass, Tall Fescue Blends Leonard/Valeri: 914-258-4131

DeLea & Sons Sod Farms

Vincent Sasso 444 Elwood Rd., E. Northport, NY 11731 800-244-7637/516-368-8022

☆ Down To Earth

All Phases of Golf Course Construction David Griffin 914-576-7693

A Earth Works, Inc.

The Soil Aerification Specialists P.O. Box 99, West Warham, MA 02576 Pat Lucas: 800-815-1113, FAX 508-295-8187

Egypt Farms, Inc.

Dean Snyder P.O. Box 223, White Marsh, MD 21162 800-899-7645/410-335-3700

Emerald Isle, Ltd.

William Middleton 2153 Newport Rd., Ann Arbor, MI 48103 800-628-GROW (4769)

☆ E/T Equipment Co.

Kevin Collins 425 S. Riverside Ave., Croton, NY 10520 914-271-6126

☆ Fleet Pump & Service Group, Inc.

Donald Tiedemann 100 Calvert St., Harrison, NY 10528 914-835-3801

A Glenmore Landscape Service

Glenn S. Moore 98 Hack Green Rd., Pound Ridge, NY 10576 914-764-4348

A Grass Roots Inc.

Ken Kubik/Keith Kubik/Jay McKenna Service ~ Technical Support ~ Quality Products 973-361-5943

☆ Greenacres Company

508-478-9684

Irrigation Contractors 75 Codfish Hill Rd., Bethel, CT 06801 Dave Pijnenburg: 203-748-0558

Hawthorne Bros. Tree Service

John Hawthorne 5 Center St., Bedford Hills, NY 10507 800-235-7035

Howard Maurer Design Group, Inc. Golf Course Architecture and Land Planning P.O. Box 127, Hopedale, MA 01747

☆ Irra-Tech, Inc. Joseph D. Kennedy 18 Merritt St., Port Chester, NY 10573

914-937-7273

James Barrett Associates, Inc. Jim Barrett Irrigation Consulting & Design 973-744-8237

A James Carriere & Sons, Inc.

Bill Carriere 7 Cottage St., Port Chester, NY 10573 914-937-2136

A Lesco, Inc.

A Team of Turfgrass Professionals Greg Moran/Mike Dukette/Ernie Steinhofer 800-321-5325

A Metro Milorganite Inc.

Scott Apgar/Tim Joyce/Sean Moran 54 Miry Brook Rd., Danbury, CT 06810 888-217-1039, FAX 203-743-0458

Montco/Surf-Side/Zap! Defoamer

Bob Oechsle/Tom Hunter Box 404, Ambler, PA 19002 800-401-0411

O'Conner Pumps and Service

Joe O'Conner 6 Nye Street, Rockville, CT 06066 860-875-6890

Partac Golf Course Top-Dressing

Kelsey Park, Great Meadows, NY 07838 Jim Kelsey: 800-247-2326/908-637-4191 Bill and Joe Carriere: 914-937-2136

A Rhone-Poulenc/Chipco

Greg Hutch 877 Yellowbank Rd., Toms River, NJ 08753 732-929-4657

A SavATree

Thomas Marino, NY: 914-244-1700 Mike Schoeni, CT: 203-853-9526 Mike Harris, NJ: 201-891-5379

A Sawtelle Brothers, Inc.

George Wise/Jason Bassi 65 Glen St., Lawrence, MA 01843 800-999-TURF

Shemin Nurseries Inc.

Horticultural & Irrigation Supplies Guy Romano: 203-531-7352 1081 King St., Greenwich, CT 06831

Sodco Inc.

Matt Faherty Bentgrass, Bluegrass, B/F/R/Mix, High Fescue 800-341-6900

A Sound Beach Services, Inc.

White Contractors P.O. Box 484, Old Greenwich, CT 06870 James E. Morris Jr.: 203-869-8808

Stephen Kay, Golf Course Architects Stephen Kay/Doug Smith

Stephen Kay/Doug Smith 499 New Rochelle Rd., Bronxville, NY 10708 914-699-4437, FAX 914-699-4479

A Steven Willand, Inc.

Bruce Pye 4 Production Dr., Brookfield, CT 06804 203-775-5757, PAGER 914-442-0172

Sullivan's Construction Service Inc.

Golf Course Construction and Renovation P.O. Box 854, Suffield, CT 06078 Kevin Sullivan: 860-668-2129

TBS Maintenance and Improvement

Tony Bettino: 914-949-3362 Black Top, Stone Work, Landscaping, Excavation 102 Fulton St., White Plains, NY 10606

Tee and Green Sod, Inc.

Owen Regan/Dave Wallace Sod Supply and Installation 401-789-8177

Terre Co. of New Jersey, Inc.

Byron Johnson Jr. 206 Delawanna Ave., Clifton, NJ 07014 OFFICE 973-473-3393, FAX 973-473-4402

The Cardinals, Inc.

John Callahan Complete Distributor of Golf Course Supplies 860-673-3699

☆ The Scotts Company

Jim Santoro Fertilizers, Fungicides, Growth Regulators 508-679-4797

Tuckahoe Turf Farms, Inc.

Skip Deubel Golf Course Turfgrass 800-243-7582

TurfNet Associates, Inc.

Peter L. McCormick 21 Brandywine Rd., Skillman, NJ 07014 800-314-7929

☆ Turf Products Corp./TORO

Paul Mazzola, Irrigation/Al Tretera, Equipment 800-243-4355/860-763-3581 The Sprinkler House/Amodios: 914-328-0190

☼ Turf Products Corporation

Ernie Rizzio/Buddy Rizzio 47 Howell Rd., Box 296, Mountain Lakes, NJ 07046 973-263-1234

☆ Westchester Ford Tractor Inc.

John Apple/Ray Beaudry Meadow St., Golden's Bridge, NY 10526 914-232-7746

Westchester Turf Supply, Inc.

Bob Lippman Sr./Bob Lippman Jr. "Serving the Fine Turf Profession" Office: 914-248-7476, FAX 914-248-6862

A Wilfred MacDonald, Inc.

Glenn Gallion/Chris Hunt www.wilfredmacdonald.com 201-804-1000, FAX 201-804-1001

Winding Brook Turf Farm, Inc.

Don Grant 240 Griswold Rd., Wethersfield, CT 06109 800-243-0232/860-529-6869